





Series 221

10x10mm IP67 Rated Compact Rotary DIP Switch

- Standard through hole and surface mount gull-wing terminal configurations
- Binary coded decimal, Hexadecimal code output
- IP67 protection
- Clockwise or counterclockwise rotation
- Suitable for board spray washing





Ordering Information

Series	Terminal Type		Actuator Height		nber of sition	Packaging Type
221	AM		А		10	R
	*		↓			
Code	Spec.	Code	Spec.			
AM	Surface mount gull wing	А	Flush arrow rotor &slotted rotor	r		
AD	Standard through hole	В	Arrow & slotted, height shaft	4.32mm		
		С	Arrow & slotted, height shaft	6.86mm		
				Code 10 16	Spec. 10 Pos 16 Pos	
					Code	Spec.
				•	BLANK	Tube packaging, through hole switch
				,	R	Tape & reel packaging (surface moun only)

Notes: Contact CTS for other common features not listed.

2022-1-28 Rev. C WWW.ctscorp.com Page 1 of 5



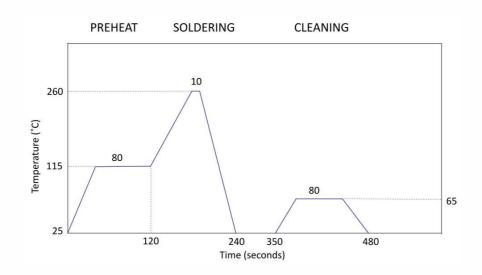
Electrical Specifications

Parameter	Conditions & Remarks	Min	Max	Unit
	Binary coded decimal		10	
Output	Hexadecimal	16	position	
Contact Resistance			80	milliohms
Insulation Resistance	Between insulated terminals	1000		megohms
Dielectric Strength	350 Vac between adjacent		1	minute
Dielectific Strength	switches		1	Illillitte
Actuation Life			20,000	steps
			100	mA
Nonswitching Rating			or	or
			50	Vdc
		1μΑ		
Load		20m		VDC

Mechanical and Environmental

	Maximum reflow temperature, 260°C for 10 seconds				
Soldering	Maximum wave temperature, 260°C for 10 seconds				
	Maximum manual temperature, 350°C for 5 seconds				
RoHS Lead-Free. Fully compliant to RoHS					
Rotational Torque:	144~432 gf-cm				
Waterproof Grade	IP67				
Marking:	Special top marking available-consult CTS				
Packaging:	Standard anti-static tube packaging for through hole terminal				
rackagilig.	Standard tape and reel packaging for gull wing terminal				
Operating Temperature	-40°C to +85°C				
Range:	-40 C to +65 C				
Storage Temperature	-40°C to +85°C				
Range:	-40 C t0 T03 C				

Soldering Profile





Mechanical Specifications

Figure 1 – Surface Mount Gull Wing

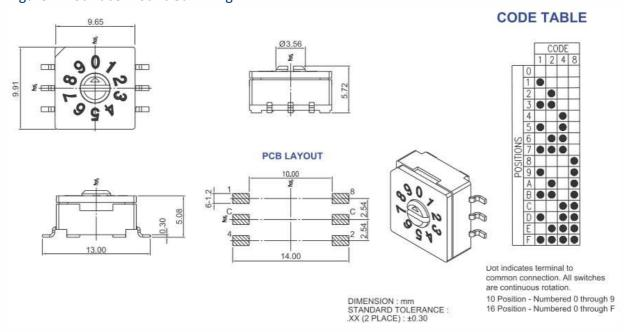
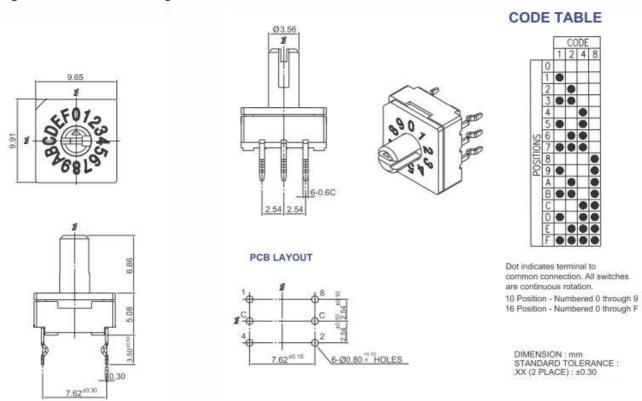
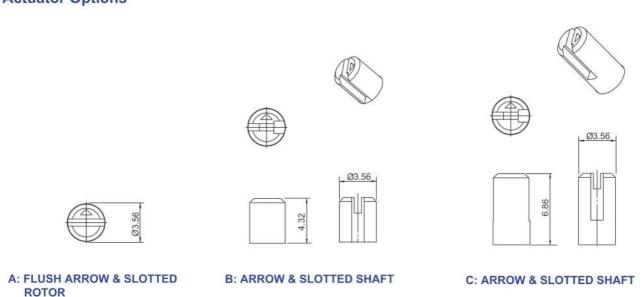


Figure 2 – Standard Through Hole



2022-1-28 Rev. C www.ctscorp.com Page 3 of 5

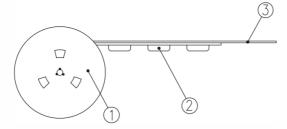




Packing: Tape and Reel

The packing specifications:

1. Structure and materials:

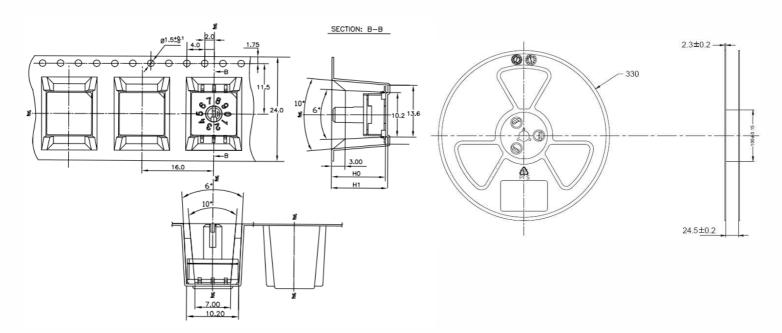


No	PART NAME	MATERIAL
1	REEL	POLYSTYRENE
2	CARRIER TAPE	POLYSTYRENE
3	COVER TAPE	POLYESTER

- 2. More than 10 empty pockets should remain at each end of the carrier tape for each reel.
- 3. Shortage of less than 10 pcs a reel is acceptable but no more than 3 consecutive empty pockets are allowed.
- 4. Stripping strength of cover tape is between 10 gf to 130 gf and stripping angle should be within $165^{\circ}180^{\circ}$.
- 5. The product in the pocket of carrier tape should be placed in a specified correct position.
- 6. Tape and reel per EIA-481.
- 7. Dimensions:



Series 221 Rotary DIP Switch



				Unit: mm
	НО	H1	Product	Package
CTS P/N			total	quantity
			height	(Pcs/reel)
221AMAxxR	5.92	6.42	5.72	700
221AMBxxR	9.60	10.10	9.40	450
221AMCxxR	12.14	12.64	11.94	350