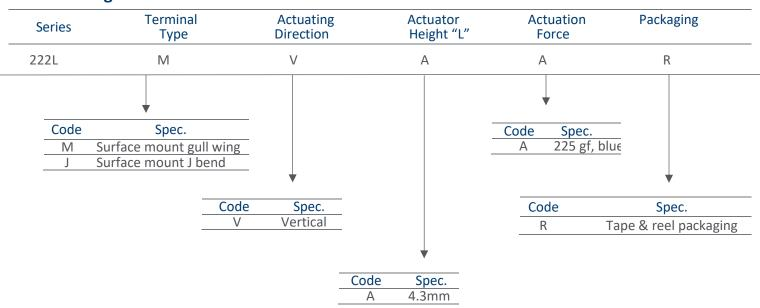


Series 222L 6.2 x 6.2mm IP67 Rated Tactile Switch

- Surface mount gull wing and J-bend terminal configurations
- Compatible with IR reflow, and manual soldering
- Variety of operating force & actuator height options
- IP67 protection
- Silicone rubber actuator
- Long life
- Excellent tactile feel



Ordering Information

Page 1 of 4

> Sense

RoHS

©2021 CTS® Corporation. Information/product(s) subject to change. No warranty that product(s) will meet the stated specifications for customer specific applications or test equipment. Visit www.ctscorp.com for list of applicable patent(s), more information, or to request a quote.



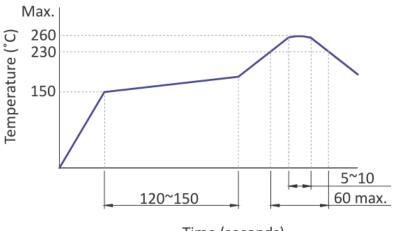
Electrical Specifications

Parameter	Conditions & Remarks	Min	Max	Unit
Contact Resistance			100	milliohms
Insulation Resistance	Between insulated terminals	1000		megohms
Dielectric Strength	250 VAC between adjacent switches		1	minute
			50	mA
Nonswitching Rating			or	or
			32	VDC

Mechanical and Environmental

Soldering	Maximum reflow temperature, 260°C for 5 seconds Maximum manual temperature, 350°C for 3 seconds
RoHS	Lead-Free. Fully compliant to RoHS Directive 2011/65/EU
Operating Force	225±75 gf
Actuation Life	300,000 cycles
Actuator Strength	3 Kgf maximum
Travel	0.3±0.2mm
Packaging	Standard tape and reel packaging
Operating Temperature Range	-40°C to +85°C
Storage Temperature Range	-40°C to +85°C
Waterproof Grade	IP67

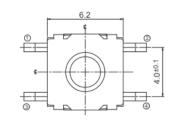
Soldering Profile

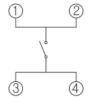


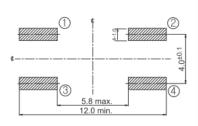


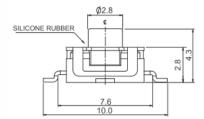
Mechanical Specifications

Figure 1 – 222LMV, Surface Mount Gull Wing, Actuator Height 4.3mm









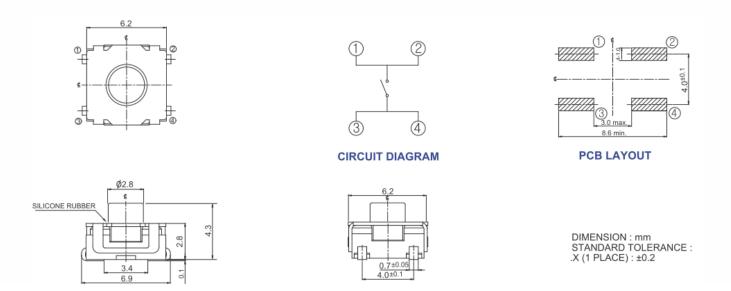
6	.2		
r ei -			
0.7±0.05 4.0±0.1			

CIRCUIT DIAGRAM

PCB LAYOUT

DIMENSION : mm STANDARD TOLERANCE : .X (1 PLACE) : ±0.2

Figure 2 – 222LJV, Surface Mount J Bend, Actuator Height 4.3mm



www.ctscorp.com

Page 3 of 4

©2021 CTS® Corporation. Information/product(s) subject to change. No warranty that product(s) will meet the stated specifications for customer specific applications or test equipment. Visit www.ctscorp.com for list of applicable patent(s), more information, or to request a quote.

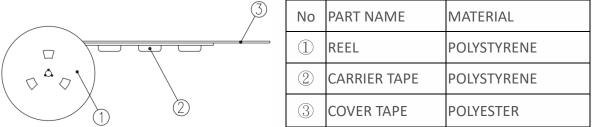


Packing: Tape and Reel

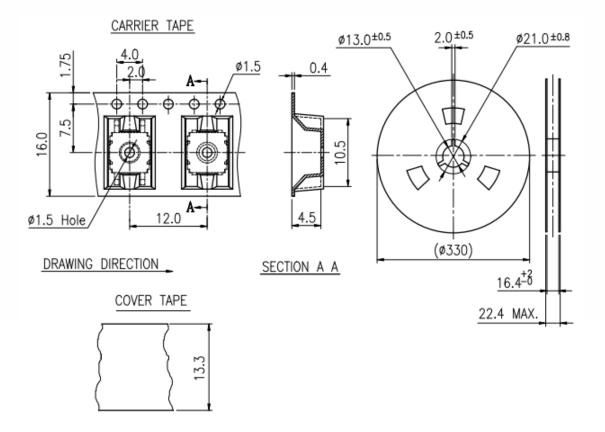
Surface Mount Gull Wing/J-Bend, Actuator Height 4.3mm

The packing specifications:

1. Structure and materials:



- 2. Packing quantity: 1,000 pcs/reel
- 3. More than 10 empty pockets should remain at each end of the carrier tape for each reel.
- 4. Shortage of less than 10 pcs a reel is acceptable but no more than 3 consecutive empty pockets are allowed.
- 5. Stripping strength of cover tape is between 10 gf to 130 gf and stripping angle should be within 165°~180°.
- 6. The product in the pocket of carrier tape should be placed in a specified correct position.
- 7. Tape and reel per EIA-481.
- 8. Dimensions:



2021-11-15 Rev. D

www.ctscorp.com

Page 4 of 4

©2021 CTS® Corporation. Information/product(s) subject to change. No warranty that product(s) will meet the stated specifications for customer specific applications or test equipment. Visit www.ctscorp.com for list of applicable patent(s), more information, or to request a quote.