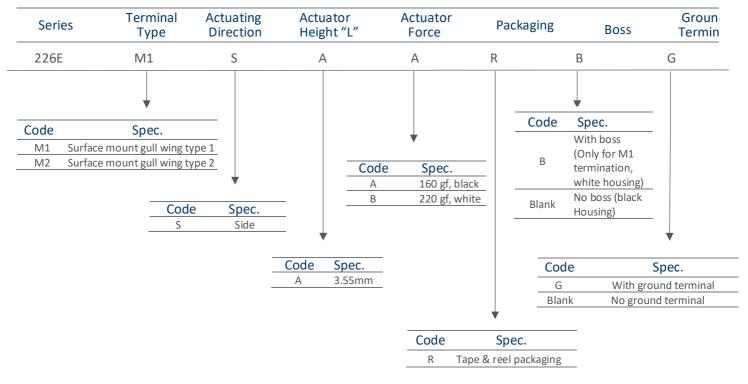


Series 226E 3.5x2.9mm Compact Tactile Switch

- Surface mount gull-wing terminal configurations
- Compatible with IR reflow and manual soldering

	Sense			

Ordering Information



Notes: Contact CTS for other common features not listed.

www.ctscorp.com

Page 1 of 5



Series 226E Tactile Switch

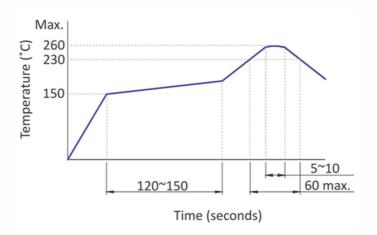
Electrical Specifications

Parameter	Conditions & Remarks	Min	Max	Unit
Contact Resistance			500	milliohms
Insulation Resistance	Between insulated terminals	100		Megohms
Dielectric Strength	1 minute between adjacent switches		250	VAC
			50	mA
Nonswitching Rating			or 12	or VDC

Mechanical and Environmental

Soldering	Maximum reflow temperature, 260°C for 5 seconds Maximum manual temperature, 350°C for 3 seconds
RoHS	Lead-Free. Fully compliant to RoHS Directive 2011/65/EU
Operating Force	160^{+70}_{-40} gf 220^{+80}_{-70} gf
Actuation Life	1,000,000 cycles
Actuator Strength	2 Kgf maximum
Travel	0.2 ^{+0.2} _{-0.1} mm
Packaging	Standard tape and reel packaging
Operating Temperature Range	-40°C to +85°C
Storage Temperature Range	-40°C to +85°C

Soldering Profile



2021-3-4 Rev. C

www.ctscorp.com

Page 2 of 5



Mechanical Specifications

Figure 1 – 226EM1...(B), Surface Mount Gull Wing Type 1, No Ground Terminal

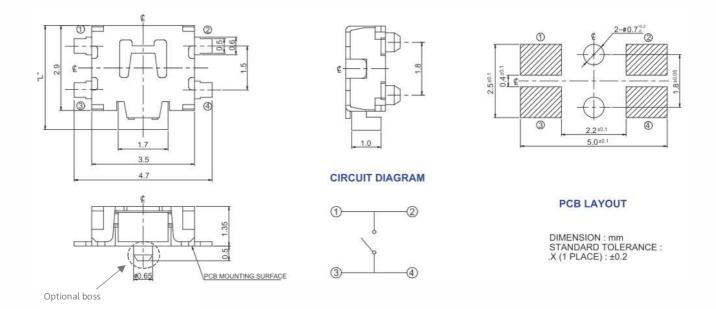
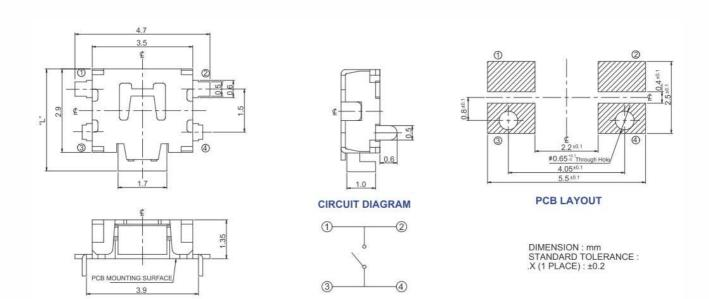


Figure 2 – 226EM2..., Surface Mount Gull Wing Type 2, No Ground Terminal



2021-3-4 Rev. C

www.ctscorp.com

Page 3 of 5



Series 226E Tactile Switch

Figure 3 – 226EM1...(B)G, Surface Mount Gull Wing Type 1, With Ground Terminal

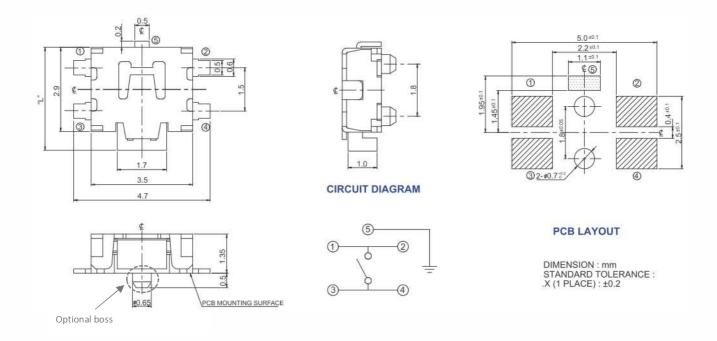
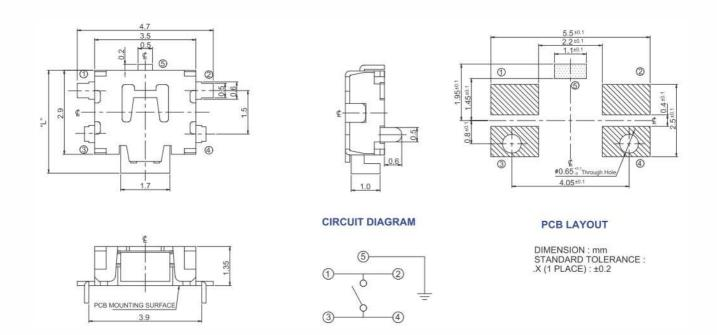


Figure 4 – 226EM2...G, Surface Mount Gull Wing Type 2, With Ground Terminal



2021-3-4 Rev. C

www.ctscorp.com

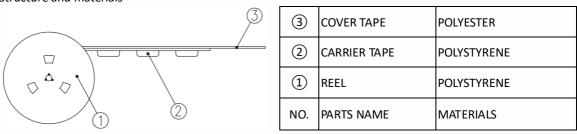
Page 4 of 5



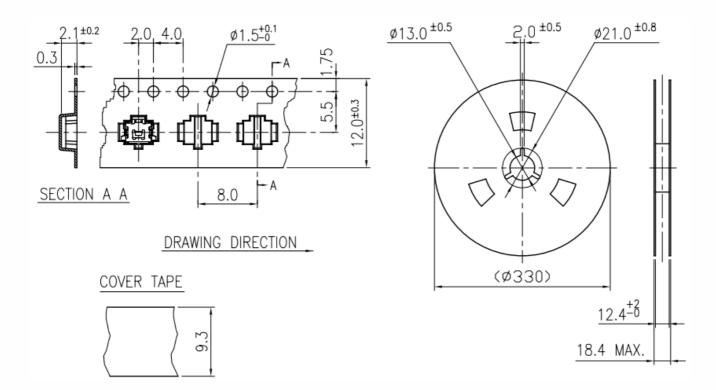
Surface Mount Gull Wing

The packing specifications :

Structure and materials :



- 1. Packing quantity : 3,500 pcs/reel
- 2. More than 10 empty pockets should remain at each end of the carrier tape for each reel.
- 3. Shortage less than 10 pcs a reel is acceptable but no more than 3 consecutive empty pockets are allowed.
- 4. Stripping strength of cover tape is between 10 gf to 70 gf and stripping angle should be within 165°~180°.
- 5. The product in the pocket of carrier tape should be placed in a specified correct position.
- 6. Tape and reel per EIA-481.
- 7. Dimensions :



2021-3-4 Rev. C

www.ctscorp.com

Page 5 of 5